Presentation on:

## **European Direct Lending**



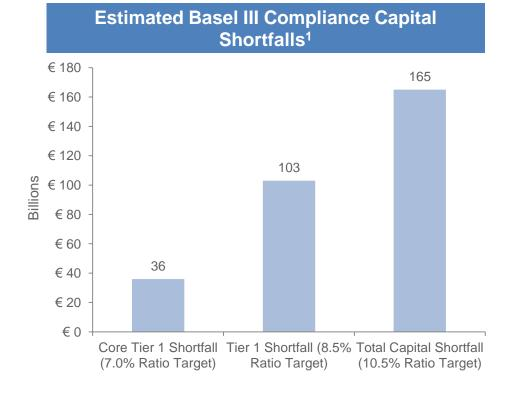
May 2014

Macro-Economic Context: Supply of Capital





## Regulations Encourage Banks to Focus on Balance Sheet Size and Composition



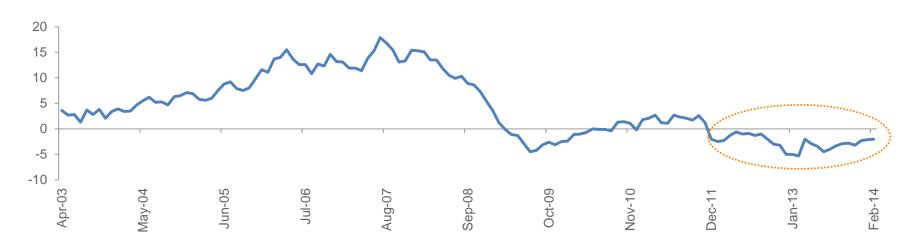
- Banks are under pressure from international and national regulators to meet higher capital ratios and reduce balance sheet risk
- European Banks are far from having deleveraged to the extent required by regulators
- Deleveraging in the European Banking sector is expected to take 5-7 years²
- Based on a conservative estimate banks have a shortfall of liquid assets of €262 billion¹

Retrenchment from lending by Banks creates new opportunities for non-banks lenders



## Banks Lending Cautiously and Reducing Emphasis on Non-Core Activities





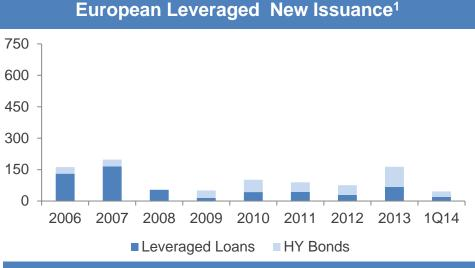
- Faced with regulations and volatile market conditions, Banks are favouring traditional retail and larger corporate credit
- Bank preference towards financing larger publicly traded companies stems from the following:
  - Significant underwriting fees
  - Ancillary business
  - Credit risk is more standardised and typically easier to assess for listed companies

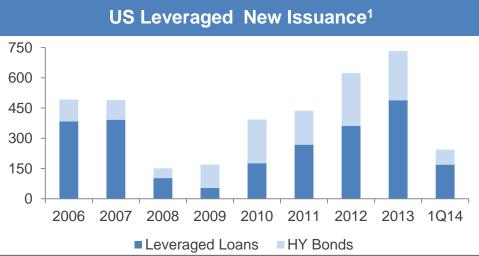
#### Direct lenders could fill the financing gap left by Banks





## Lack of Alternative Non-Bank Sources of Financing



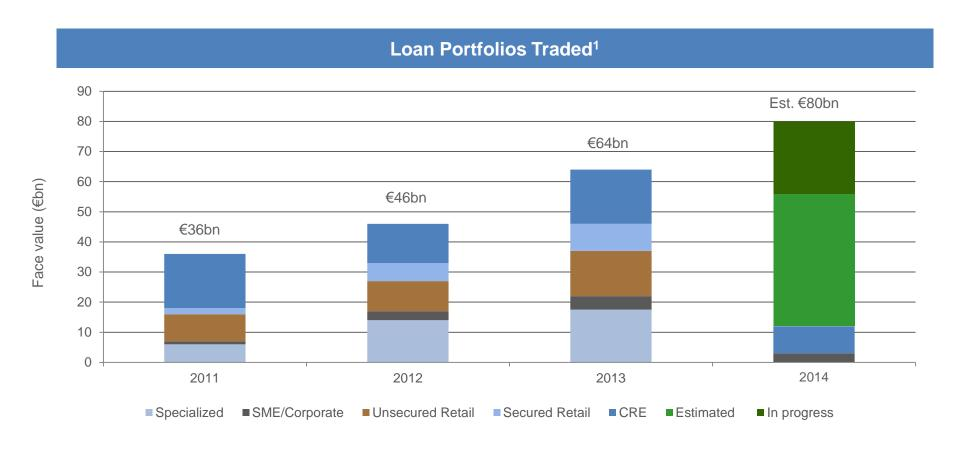


- The high-yield sector in Europe has historically been much smaller than in the US (\$232.5bn² versus \$1,050bn³)
- Institutional leveraged loan new issuance volumes in Europe have declined sharply from pre-crisis levels
- Compounding this, in Europe (unlike in the US) there are no BDCs and only a limited number of private investors

The shortage of capital faced by European companies is further exacerbated

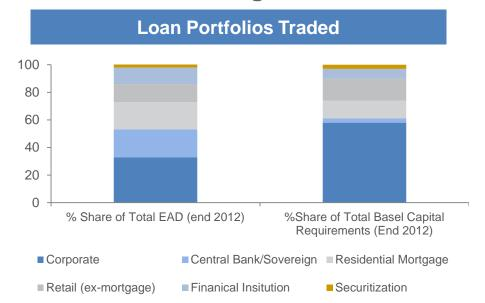


## €64bn of loan portfolios traded in 2013¹

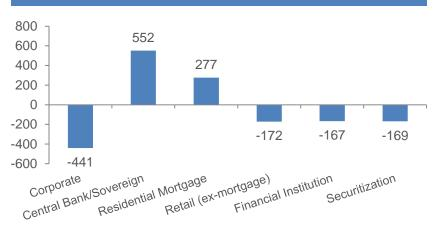


#### CRE and unsecured retail remain the most actively traded asset class

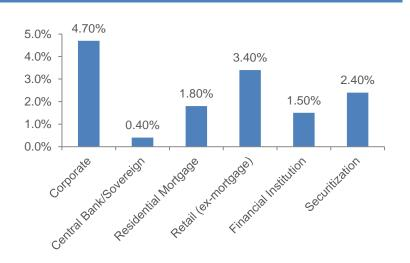
## Banks Are Re-Allocating Across Balance Sheets Ahead of Basel III<sup>1</sup>



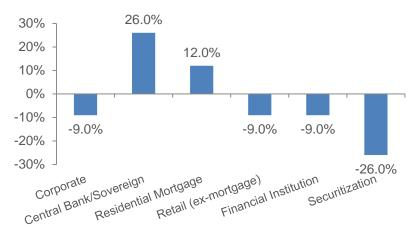




### **Average Basel Capital Requirement<sup>2</sup>**



#### EAD, % Change Since 2010



Please see important disclosures at the end of this presentation.



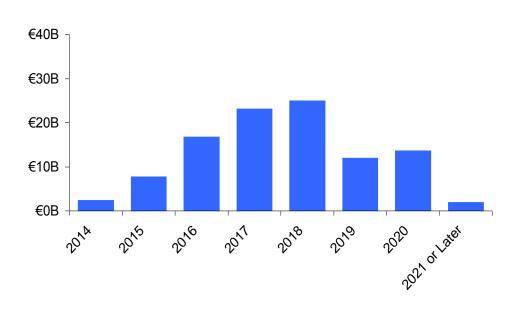
Macro-Economic Context: Demand for Capital





## **European Corporates Refinancing Needs Set to Increase**

#### Institutional Leveraged Loan Maturity Wall<sup>1</sup>

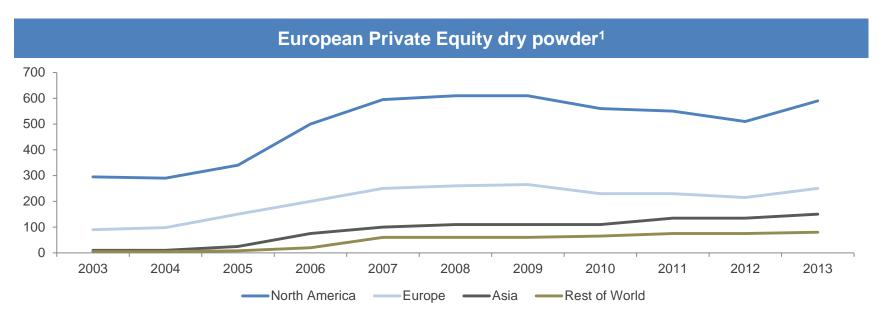


- The recent crisis and economic uncertainty have adversely affected refinancing plans of many corporate borrowers
- As a result, a number of pre-2009 LBOs, supported by debt maturing in 2016-2018, are now facing a so-called "Maturity Wall"
- The maturity peak for institutional European leveraged debt is currently expected to fall in 2018
- In Europe, corporate borrowers have much greater refinancing requirements than the public market is currently capable of absorbing

Direct lenders can help businesses refinance maturing debt or restructure



## Private Equity Dry Powder in Europe Remains High<sup>1</sup>



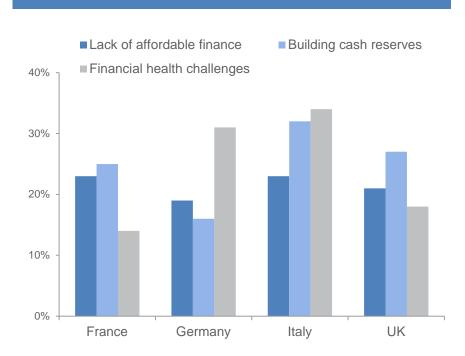
- The amount of capital committed to Private Equity Funds available for investment remains high (just over \$200bn)¹
- As funds move closer towards the end of their investment periods, Fund Managers are keen to find viable investments and deploy remaining capital in the next few years
- The willingness of Private Equity Managers to invest creates opportunities for direct lenders to be brought in as lead debt arrangers

Fund managers keen to invest on the equity side are driving demand for debt




## **Shortage of Capital Compounded for Middle Market Companies**

#### Financial Obstacles<sup>1</sup>



- 60-80% of SMEs in Europe are financed via the banking sector (versus 40-55% in US)
- High yield bond market in Europe is often difficult or impossible to access for middle market companies given an average issue size of €180mm
- Middle market companies typically require flexible lending solutions that are unavailable through public markets
- Euro area SMEs report in net terms an increase in their need for bank loans and a deterioration in the availability of bank loans²
- ECB survey results point to increased rejection rates for euro area SMEs when applying for a loan (12%)<sup>2</sup>
- The percentage of SMEs reporting access to finance as their main problem remains broadly stable (at 16%) <sup>2</sup>

Scarcity of alternative sources of capital allow private investors to negotiate better loan terms



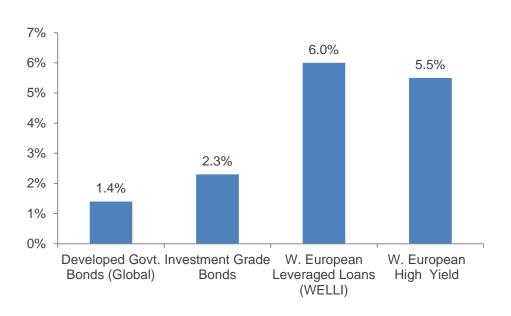
Opportunity: Attractive Risk-Adjusted Returns





## Private Lenders Able to Access Senior Debt & Capture Illiquidity Premium

## Expected Annual Returns of Various Debt Asset Classes<sup>1</sup>

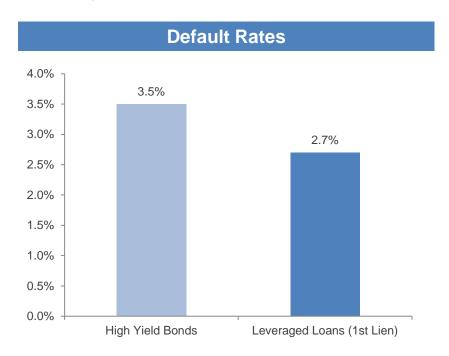


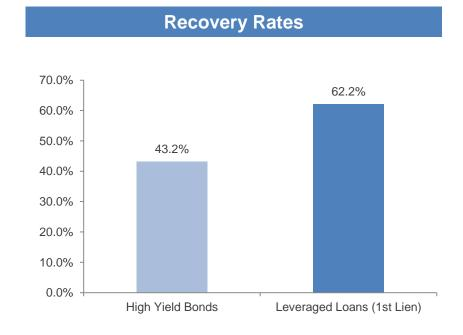
- Yields on Government and Investment Grade credit remain low due to high demand fuelled by market uncertainty and quantitative easing
- HY bonds produced a 9.1% in 2013², however 2014 results are expected to be more modest with total return predominantly income as apposed to price appreciation (vs. 2013) with increased volatility
- Scarcity of capital is forcing some middle market companies to pay a premium to their lenders
- In European Direct Lending Spreads of Mid to High Single Digits are available for Senior and Unitranche loans

#### Higher returns versus fixed income alternatives



## Historically, Loan Default Rates are Lower & Recovery Rates Higher Than High-Yield<sup>1</sup>





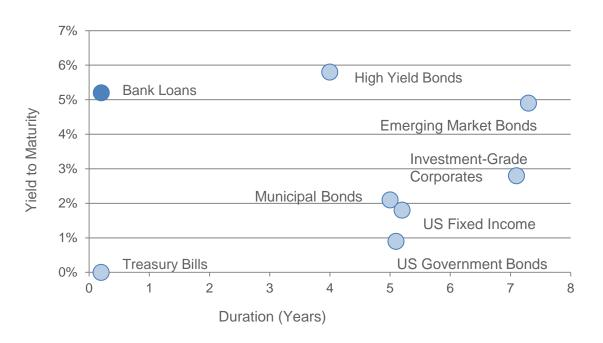
- First lien loans have experienced lower default rates compared to peer asset classes due to a lower risk profile of senior secured loans
- In the event of default, first lien loan investors are the first to be repaid and can request asset liquidation to generate the cash required
- The retraction of banks from middle market financing created an opportunity for private investors to tap into the safer senior loan market traditionally dominated by Banks

#### Greater protection in the event of default



## Floating Rate Nature of Loans Mitigates Impact of Rising Rates<sup>1</sup>

# Duration and YTM across Fixed Income Investments (March 2013)



- Empirical evidence suggests that senior loans act as a natural hedge in a rising interest rate environment
- The interest rate on senior loans typically resets regularly resulting in minimal duration risk
- Senior secured loans offer a compelling investment opportunity during flat and rising interest rate markets relative to other fixed income investments

#### The floating rate nature of loans mitigates interest rate risk





European Direct Lending Investments





## **Investment Characteristics: Geography, Type, Size**

- Northern European countries, including the UK, are in Alcentra's opinion favorable jurisdictions for investment
- Companies with strong growth prospects in defensive sectors with no sector greater than 25% of commitments
- Middle market businesses with Enterprise Value less than £500m
- Approx. €5m €40m lending amount per investment



Please see important disclosures at the end of this presentation.



## **Investment Characteristics: Returns, Protection, Approach**

#### Available Returns<sup>1</sup>

- Senior debt returns in the range L+5-6%; leverage ≤ 4x EBITDA
- Uni-tranche returns in the range L+8-12%; leverage  $\leq 5x 6x$  EBITDA
- Mezzanine returns in the range L+12-20%; leverage  $\leq 5x 6x$  EBITDA
- Transaction fees of 4% typical on current European investments

#### **Protection**

- Direct influence over company decisions during the life of the investment
- Direct negotiations with Management Teams, owners and issuers
- Carefully prepared effective covenants with regular monthly monitoring

#### Flexibility & Control

- Offer financing solutions and assist with strategic company development
- Close proximity to issuer allows debt holder to act faster in challenging times
- Pro-active involvement post transaction (Board observer and voting board member positions)





## Disclosures





## **Important Information**

BNY Mellon holds 100% of the parent holding company of The Alcentra Group, which is comprised of the following affiliated companies: Alcentra Ltd. and Alcentra NY, LLC. Assets under management include assets managed by both companies. Alcentra NY, LLC and Alcentra Ltd. are registered with the U.S. Securities & Exchange Commission under the Investment Advisers Act of 1940.

BNY Mellon Asset Management is one of the world's leading asset management organizations, encompassing BNY Mellon's affiliated investment management firms and global distribution companies. BNY Mellon is the corporate brand for The Bank of New York Mellon Corporation.

An investor should consider the portfolio strategy's investment objectives, risks, charges and expenses carefully before investing. Portfolios are subject to investment risks, including possible loss of the principal amount invested.

Material in this publication is for general information only and is not intended to provide specific investment advice or recommendations for any purchase or sale of any specific security or commodity. Certain information contained herein is based on outside sources believed to be reliable, but its accuracy is not guaranteed.

Investments in sub-investment grade debt are speculative and involve special risks, and there can be no assurance that an account's investment objectives will be realized or that suitable investments may be identified. Many factors affect performance including changes in market conditions and interest rates and in response to other economic, political, or financial developments. An investor could lose all or a substantial portion of his or her investment. No investment process is free of risk and there is no guarantee that the investment process described herein will be profitable. No investment strategy or risk management technique can guarantee returns or eliminate risk in any market environment.

The enclosed material is confidential and not to be reproduced or redistributed in whole or in part without the prior written consent of Alcentra. Any statements of opinion constitute only current opinions of Alcentra, which are subject to change and which Alcentra does not undertake to update. Nothing herein constitutes an offer to sell, or solicitation of an offer to purchase, any securities, nor does it constitute an endorsement with respect to any investment strategy or vehicle.

The information is not intended and should not be construed as legal, accounting or tax advice. Parties should independently investigate any investment strategy or manager, and should consult with qualified investment, legal, accounting and tax professionals before making any investment.

All opinions and estimates in this report constitute the best judgment of Alcentra as of the date hereof, but are subject to change without notice, and do not necessarily represent the views of Alcentra.

#### Past Performance Does Not Guarantee Future Results

Unless you are notified to the contrary, the products and services mentioned are not insured by the FDIC (or by any governmental entity) and are not guaranteed by or obligations of BNY Mellon Corporation or any of its affiliates. BNY Mellon Corporation assumes no responsibility for the accuracy or completeness of the above data and disclaims all expressed or implied warranties in connection therewith. © 2014 The Bank of New York Mellon Corporation. All rights reserved.

References to future returns are not promises or even estimates of actual returns the Alcentra may achieve, and should not be relied upon. The forecasts contained herein are for illustrative purposes only and are not to be relied upon as advice or interpreted as a recommendation. In addition, the forecasts are based upon subjective estimates and assumptions about circumstances and events that may not yet have taken place and may never do so.

The information in this presentation may contain projections or other forward-looking statements regarding future events, targets or expectations regarding the strategies described herein (including those introduced by the terms "may," "farget," "expect," "believe," "will," "should" or similar terms), and is only current as of the date indicated. There is no assurance that such events or targets will be achieved, and may be significantly different from that shown here. The information in this presentation, including statements concerning financial market trends, is based on current market conditions, which will fluctuate and may be superseded by subsequent market events or for other reasons.

