



BNY Mellon September 21, 2011

Light at the End of the Tunnel: New Investment Themes for 2012 and Beyond

Presentation to PAPERS Fall Workshop

Paul Disdier

Senior Global Markets Strategist

BNY Mellon Investment Management

New Investment Themes for 2012

- Four years after onset of Great Recession inception in 2007
- Current environment in September 2011
 - Containment of European contagion
 - Global economic deceleration in asymmetric world: EM versus developed markets
 - Washington political polarization infringing on U.S. fiscal rectitude and economic revival
 - Major policy making and regulatory uncertainty
 - Liquidity concerns
 - Geopolitical: wildcard factors
 - Inflation a concern still in EM; not so in developed market

Pronounced Capital Market Turbulence Mid-2011

Challenging Year: diminishing liquidity and capital commitments "Risk/On/Off": high volatility and correlation across asset classes

- FX: Flight-to-safe haven (Yen, Swiss Franc) and EM (Chinese Renminbi)
- Commodities: Precious metal bubble? Agriculture and Energy faltering?
- <u>Equities:</u> Lower economic growth = lower earnings growth
- Bonds: Lowest rates in six decades sharply limit total return potential
- Cash: Coping with 0% and lower rates
- <u>Favored Asset Classes:</u> Gold, investment grade corporates, high-quality, high yield, EM bonds, high-quality commercial real estate

2012 Outlook

Another year of sluggish growth, EM at risk of deceleration
Global economic growth stabilization, but more fiscal drag headwinds
Progress but not full resolution in Europe
Persistence of policy-making and regulatory uncertainty

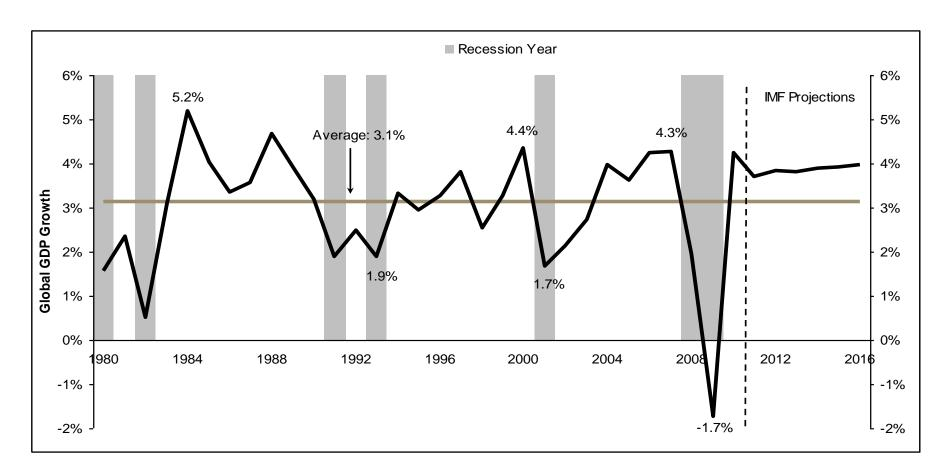
- <u>FX</u>: Asia and EM again favored, dollar drops further
- Commodities: Small climb, 5%-10%
- <u>Equities:</u> Positive year for high-quality high dividend firms, with P/E in 8.5X to 10X range
- Bonds: Potentially negative returns, if inflation on the rise; spread sectors sought over benchmark governments given extra yield
- <u>Cash</u>: Central Banks on hold frustrating income-seeking investors

Portfolio Management Ideas for 2012 and Teens

- Asset allocation "timing" on rise
- Relative value investing to benchmark to give way to absolute return emphasis
- Moving out the risk curve in pursuit of yield and return
- In search of dividend paying stocks back to the 'old days'
- Heightened search for new information advantages (new datasets)
- Equity market fragmentation and algorithmic trading questioned
- Toward a Bretton Woods III currency framework
- Consultant model of past four decades rethought
- Government regulation
- Liquidity: corporations, banks, consumers
- Weather importance

Global GDP Growth: 1980 to 2016

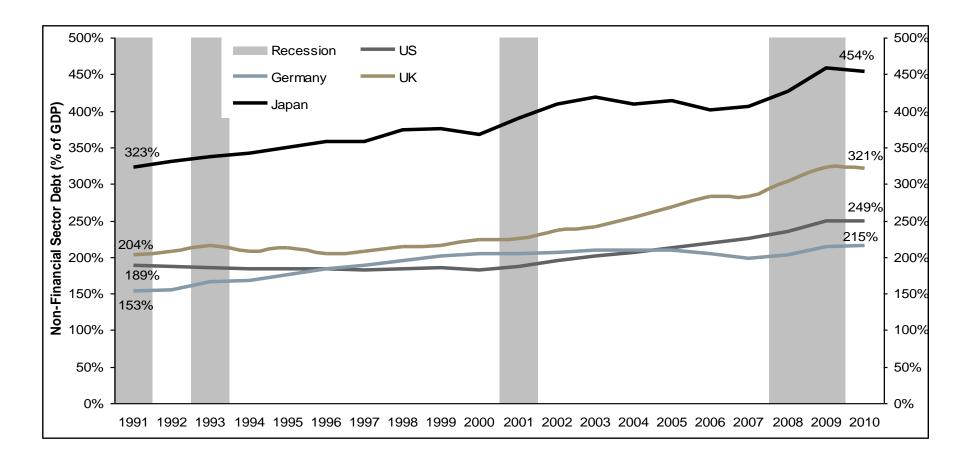
Strong Global Growth Preceded the 2007-2009 Great Recession: V-Shaped Recovery Flattening Out in 2011



Recession Year: y-o-y world GDP growth less than 2% Source: IMF; BNY Mellon Asset Management

"The Great Financial Deleveraging Begins"

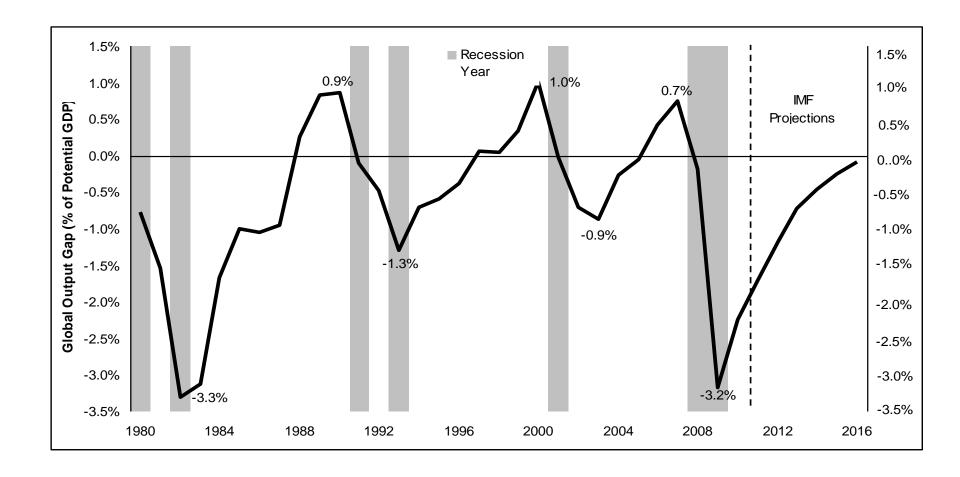
Non-Financial Sector Debt (% of GDP): 1991 to 2010 Deleveraging is likely to Restrain Spending Growth



Recession Year: y-o-y world GDP growth less than 2% Source: IMF; Bundesbank; Federal Statistics Office of Germany; U.S. Bureau of Economic Analysis; Federal Reserve Board of Governors; U.K. Office of National Statistics; Cabinet Office-Government of Japan; Bank of Japan; BNY Mellon Asset Management

Global Output Gap (% of Potential GDP): 1980 to 2016

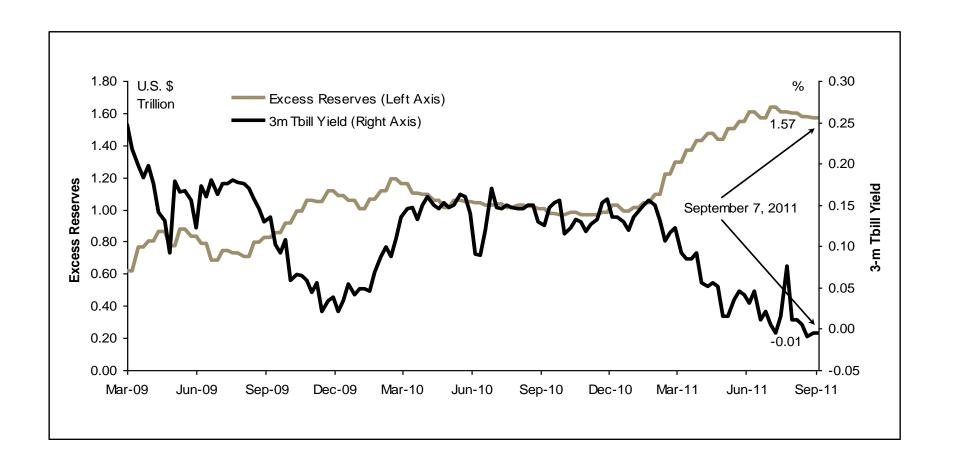
Substantial Resource Slack to Keep Inflation in Check



Recession Year: y-o-y world GDP growth less than 2% Source: IMF; BNY Mellon Asset Management

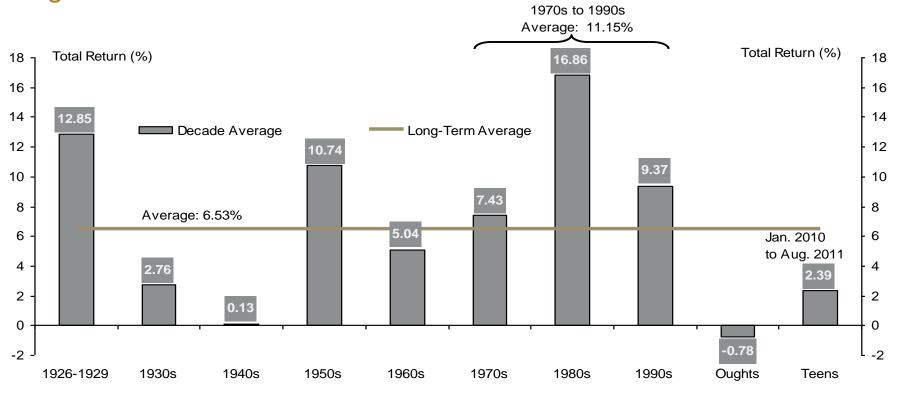
Quantitative Easing

Excess Reserves of Depository Institutions in the U.S.: March 2009 to September 2011 Liquidity Flood May Propel Search for Yield



Global Financial Asset Returns By Decade

Oughts Lowest in at Least Nine Decades



Periodic	Comi	bauna	Average	Annual	Growth	Rates	(%)
i Cilouic	CUIII	Journa	Average	Ailliuai	CIOWLII	Nates	70,

	<u> 1926 - 1999</u>	<u> 1946 - 1999</u>	<u> 1970-1999</u>	<u>1990s</u>	<u>Oughts</u>
MSCI	9.64	11.19	12.11	9.09	-2.60
Multiverse Plus	4.84	5.56	9.22	8.08	5.86
GFA	7.64	8.75	11.15	9.37	-0.78

	<u> 1950 - 1999</u>	1980-2002		<u> 1950 - 1999</u>
MSCI	12.45	10.02		Return/Stdev.
Multiverse Plus	6.39	10.02	GFA	0.53
GFA	9.82	10.23		

Source: Global Financial Data; OECD; MSCI; BNY Mellon Asset Management

BNY Mellon Center for Global Investment and Market Intelligence

BNY Mellon Asset Management's Center for Global Investment & Market Intelligence initiates strategic investment thought leadership throughout BNY Mellon. Responsibilities include contributing to Asset Management's global and market knowledge platform through analysis of geopolitical factors, global economics, investment asset classes, and market activity. BNY Mellon Asset Management is one of the world's leading investment management organizations, encompassing BNY Mellon's affiliated investment management firms and global distribution companies. BNY Mellon is the corporate brand of The Bank of New York Mellon Corporation.

The views and opinions in this presentation are those of the Center for Global Investment & Market Intelligence.